

Halloween C - design 3 of 365




Appliqué a Day - for a whole year!

Here is your free appliqué for September 3rd, number 3 of 365 designs.


You can use any of our appliqué designs for many different projects like pillows, potholders, wall hangings, placemats, quilt blocks and more. They can be used for felt appliqué, raw edge appliqué, embroidery and other crafts. You could even print them out and color them!

Check back every day for a new free design, for an entire year.

Each design includes a full color image to give you an idea of what it could look like, plus a full size placement guide and full size pieces to trace. (You can also print them out larger or smaller if you need to.) Please share your creations on our social media, or email us, we'd love to see what you make.




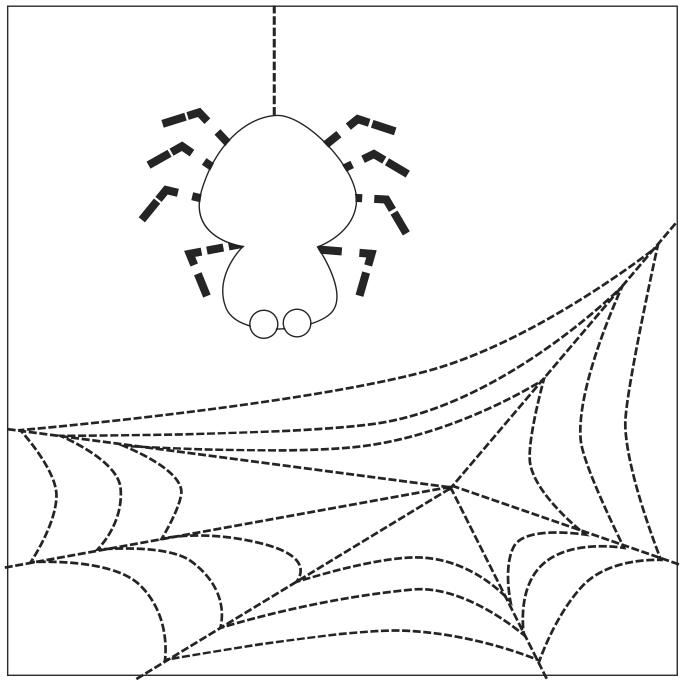




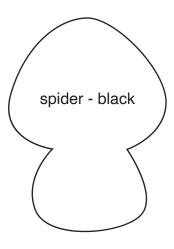
Halloween C

PLACEMENT GUIDE FOR HALLOWEEN C





CUTOUTS FOR HALLOWEEN C





eyes - yellow

CUTOUTS FOR HALLOWEEN C

background - white